
BLOOM[™] WINCH

Series 800HC HYDRAULIC CABLE WINCHES

The rugged construction and versatility of **Series 800HC** makes it adaptable to a wide range of applications. **Series 800HC** winches are equipped with a sliding clutch to allow free-spooling of the drum for industrial pulling and dragging applications including rear of cab and front mounting on $\frac{1}{2}$ to 1 $\frac{1}{2}$ ton trucks, flat bed trailers, material handling, mining and logging operations, air freight pullers, off road tractors, aboard ships and boats.





Bloom[™] Hydraulic Cable Winches – Standard Features

MOTOR-BRAKE	- DUET-SAFE [®] Double Action Braking System combines a powerful spring applied, hydraulic released motor-brake with a double counter balance brake valve to automatically hold loads when hydraulic pressure is released and control speed during owering operations. Winch is ideal for high speed pulling applications or wherever load holding is critical.
GEAR CASE	 Made of high strength cast iron. Completely sealed for oil enclosed operation and to keep dirt out.
WORM SHAFT	 One piece alloy steel hardened and ground for extra durability. Compact design allows hydraulic motor to be coupled directly to worm.
WORM GEAR	 High tensile aluminum-nickel alloy bronze. Optimum lead and pressure angles transmit maximum power to the drum.
GEAR RATIO	- 20:1 standard, 10:1 optional ratios provide optimum efficiency in power and speed.
BEARINGS	 Worm gear and worm shaft run on tapered roller bearings. Outer end housing has sealed ball bearing.
DRUM SHAFT	- 1-1/4" diameter heat -treated alloy steel minimum tensile strength 150,000 psi.
CABLE DRUM	- Tough all steel construction resists breakage or warping.
CLUTCH OPTION	 Series 800HC winches comes equipped with heat-treated dog type clutch to provide free-spooling of the winch drum. Positive lock-in and lock-out.



www.bloommfg.com






Toll Free Number: 1-800-394-1139

^{ommfg.com} "Custom Engineered Solutions" 1443 220th Street, Independence, Iowa 50644 • FAX: 319-827-1140 • PHONE: 319-827-1139

BLOOM" WI	NCH
Series 800HC Model Selection from Performa	"Quality Since ance Data 1910"
MODEL EXAMPLE: 8H-3.0T-L8	-C-10-LP
Gear Case Mounting 8H = Series 800HC With 1-1/4" Drum Shaft Hydraulic Motor Designation 3.0T, 4.0T, 6.2T	Low Profile Mounting (specify with or without mounting angles) Gear Ratio 10:1, 20:1
Drum Sizes ————	Clutch
S, S8 with 3.5" Core L, L8 with 4" Core	Designation (Do not use clutch model for lifting Applications)
DRUM CAPACITY	

DRUWICAPACITY							
CABLE DIAMETER (IN.)	1/4	5/16	3/8	7/16	1/2		
DRUM "S" CAPACITY (FT.)	120	70	45	30	25		
DRUM "S8" CAPACITY (FT.)	260	160	105	75	55		
DRUM "L" CAPACITY (FT.)	175	105	65	45	30		
DRUM "L8" CAPACITY (FT.)	390	240	160	110	80		







Series 800HC

"Quality Since 1910"

3.0

4.Ó

10

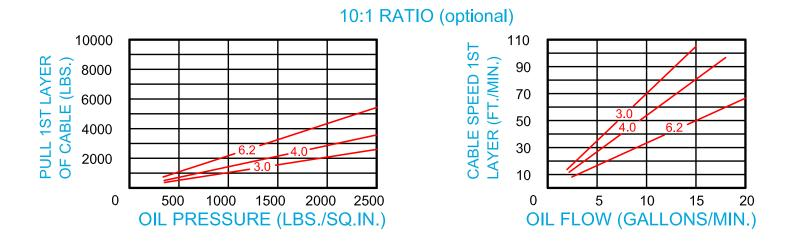
OIL FLOW (GALLONS/MIN.)

6.2

15

20

Bloom Hydraulic Cable Winches Model Selection from Performance Data



20:1 RATIO (standard)

CABLE SPEED 1S1 AYER (FT./MIN.) 60

50

40

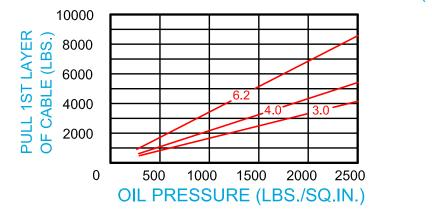
30

20

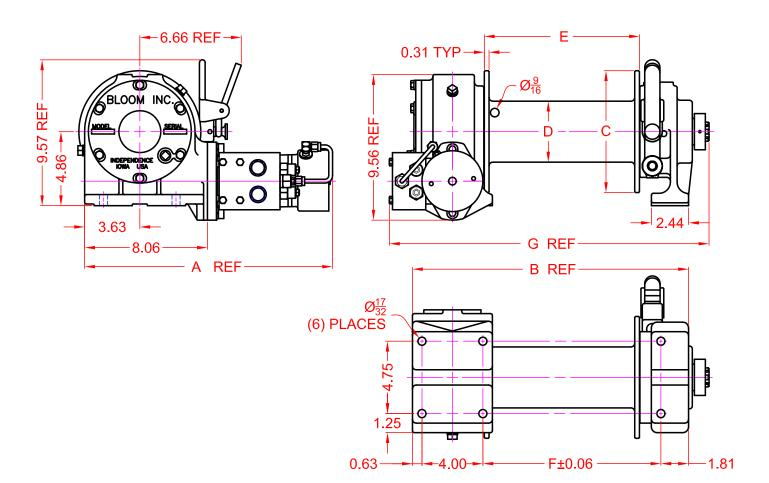
10

0

5







MOTOR DESIGNATION	ON 3.0 4.0		6.2	
A DIMENSION	15.91	16.03	16.28	

DRUM	WINCH DIMENSION					
DESIGNATION	В	С	D	Е	F	G
S	15.12	6	3.50	7.19	8.69	17.98
S8	15.12	8	4	7.19	8.69	17.98
L	18.12	6	3.50	10.19	11.69	20.98
L8	18.12	8	4	10.19	11.69	20.98

BLOOM[™] WINCH

800HC SERIES MODEL SELECTION

3.0T MOTOR

8H-3.0T-SC-20 8H-3.0T-S8C-20 8H-3.0T-LC-20 8H-3.0T-L8C-20

6.2T MOTOR

8H-6.2T-SC-20 8H-6.2T-S8C-20 8H-6.2T-LC-20 8H-6.2T-L8C-20



Correct choice of Directional Control Valves for Bloom Winches

Winches require a *Motor Spool Control Valve*. That is the valve's work ports are *open* to tank in neutral position.

*Winches require ridged mounting plate. See owner's manual for information about proper mounting plate thickness or call Bloom Sales Engineer at factory.

WARNING!

Goods are not intended for use in the moving or lifting of persons!

The winches described herein are neither designed nor intended for use or application to equipment used in the lifting or moving of persons and it is understood that all such use shall be at the sole risk of the user.

The cable clamps on winches are not designed to hold rated loads. A minimum of 5 wraps of cable must be left on drum barrel to guarantee holding of rated load.

Applications of winch where life would be endangered by any event are not recommended.



BLOOM Manufacturing Inc. Winch Division

1443 220th Street,, Independence, Iowa 50644

FAX 319-827-1140 PHONE 319-827-1139

www.bloommfg.com

©Copyright 2015 Bloom Mfg. Inc.