

Series 800

HYDRAULIC CABLE WINCHES

"Quality Since 1910"

The rugged construction and versatility of Series 800 makes it adaptable to a wide range of applications. Series 800 direct drive winches are used for industrial pulling and dragging applications including rear load waste packers, drill rigs, fishing boats and marine craft.

Series 800 Base Mount Shown Low Profile Mount Available



Bloom™ Hydraulic Cable Winches – Standard Features

GEAR CASE

- Made of high strength cast iron. Completely sealed for oil enclosed operation and to keep dirt out.

WORM SHAFT

- One piece alloy steel hardened and ground for extra durability.

WORM GEAR

- High tensile aluminum-nickel alloy bronze. Optimum lead and pressure angles transmit maximum power to the drum.

GEAR RATIO

- 20:1 standard, and 10:1 optional ratios provide optimum efficiency in power and speed.

BEARINGS

- Worm and drum shaft run on tapered roller bearings. Outer end housing has a sealed ball bearing.

DRUM SHAFT

- 1-1/4" diameter heat -treated alloy steel minimum tensile strength 150,000 psi.

CABLE DRUM

- Tough all steel construction resists breakage or warping.

CAUTION:

This winch model does not include any kind of holding brake. If your application requires a holding brake choose Lift-Safe® winch series LS8H with automatic hydraulic safety brakes.



Manufacturing Inc.

LIFEINS

Winch Division

Toll Free Number: 1-800-394-1139

www.bloommfg.com "Custom Engineered Solutions"




Series 800 **Model Selection from Performance Data**

MODEL EXAMPLE: 8-B-L8-20-LP **Low Profile Mounting** Gear Case and -(specify with or without **Shaft Designation** mounting angles) 8 = Series 800 with 1-1/4" Drum Shaft Hydraulic Motor Designation - Gear Ratio **A**, **B**, **C**, **DD** 10:1, 20:1 **IS Input Shaft** Drum Sizes . S, S8, L, L8

DRUM CAPACITY

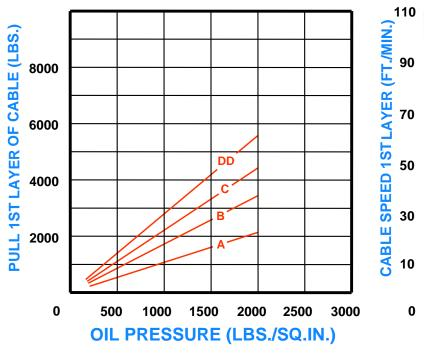
CABLE DIAMETER (IN.)	1/4	5/16	3/8	7/16	1/2
DRUM "S" CAPACITY (FT.)	120	70	45	30	25
DRUM "S8" CAPACITY (FT.)	260	160	105	75	55
DRUM "L" CAPACITY (FT.)	175	105	65	45	30
DRUM "L8" CAPACITY (FT.)	390	240	160	110	80

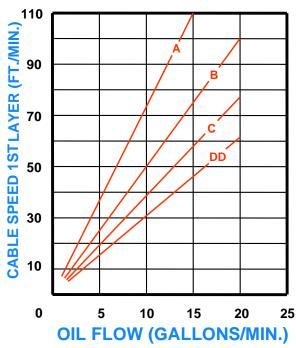


Series 800 Bloom Hydraulic Cable Winches Model Selection from Performance Data

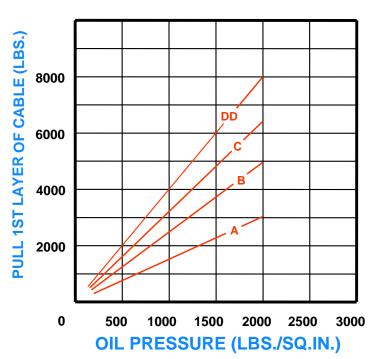
"Quality Since 1910"

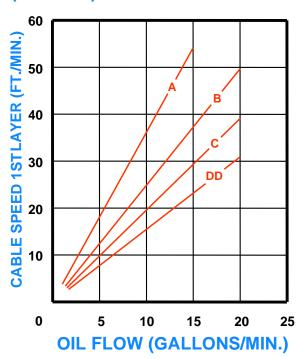
10:1 RATIO (optional)





20:1 RATIO (standard)

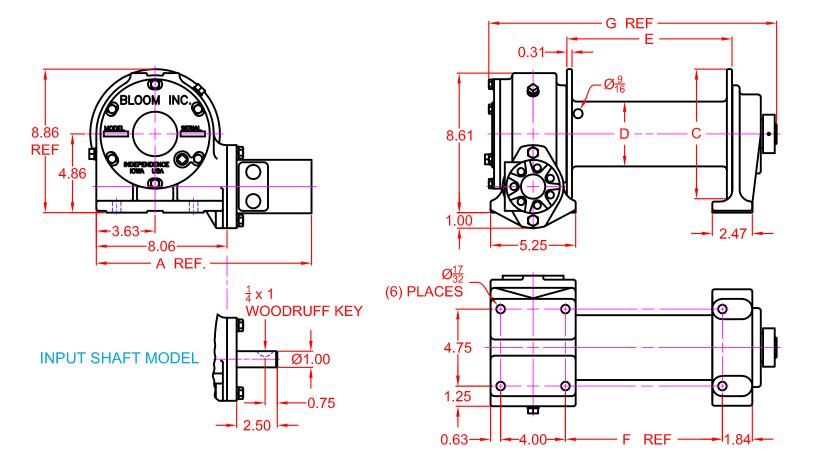






Dimensional Drawings

Series 800 K Jh 'G, S8, L and L8 Drum Base Mount Model - Direct Drive



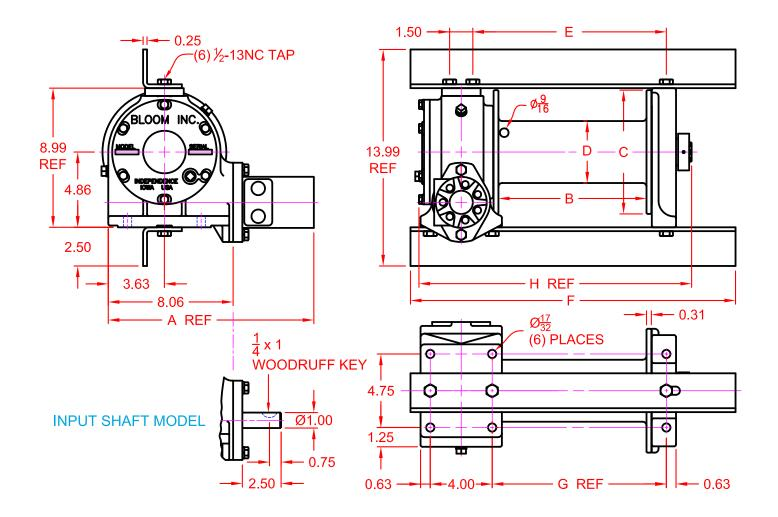
MOTOR DESIGNATION	Α	В	С	DD
A DIMENSION	13.28	13.43	13.55	13.68

	WINCH DIMENSION					
DESIGNATION	С	D	E	L	G	
S	6	3.50	7 <u>.</u> 19	6.69	14.50	
S8	8	4	7.19	6.69	14.50	
L	6	3.50	10.19	9.69	17.50	
L8	8	4	10.19	9.69	17.50	



Dimensional Drawings

Series 800 K Jh 'G, S8, L and L8 Drum Low Profile Model - Direct Drive



MOTOR DESIGNATION	Α	В	С	DD
A DIMENSION	13.28	13.43	13.55	13.68

DRUM	WINCH DIMENSION						
DESIGNATION	В	С	D	Е	F	G	Н
S	6.56	6	3.50	9.50	18.00	8.25	14.50
S8	6.56	8	4	9.50	18.00	8.25	14.50
L	9.56	6	3.50	12.50	21.00	11.25	17.50
L8	9.56	8	4	12.50	21.00	11.25	17.50



800 SERIES MODEL SELECTION

A MOTOR

8-A-S 8-A-S8 8-A-L 8-A-L8

B MOTOR

8-B-S 8-B-S8 8-B-L 8-B-L8

C MOTOR

8-C-S 8-C-S 8-C-L 8-C-L8

DD MOTOR

8-DD-S 8-DD-S8 8-DD-L 8-DD-L8



Correct choice of Directional Control Valves for Bloom Winches

Tandem Center Spool Valve – Work Ports are **blocked** in neutral position Use on all winches that use motor only to hold load.

*Winches require ridged mounting plate.

See owner's manual for information about proper mounting plate thickness or call Bloom Sales Engineer at factory

WARNING!

Goods are not intended for use in the moving or lifting of persons!

The winches described herein are neither designed nor intended for use or application to equipment used in the lifting or moving of persons and it is understood that all such use shall be at the sole risk of the user.

The cable clamps on winches are not designed to hold rated loads. A minimum of 5 wraps of cable must be left on drum barrel to guarantee holding of rated load.

Applications of winch where life would be endangered by any event are not recommended.

BLOOM Manufacturing Inc. Winch Division

1443 220th Street,, Independence, Iowa 50644 FAX 319-827-1140 PHONE 319-827-1139